ALLELOPATHIC ACTIVITY OF *LEONURUS SIRIBICUS* L. ON SEED GERMINATION AND SEEDLING GROWTH OF WHEAT AND IDENTIFICATION OF 4- HYDROXY BENZOIC ACID AS AN ALLELOCHEMICAL BY CHROMATOGRAPHY

M.A. SAYED^{1, 2*}, RAHSED IMAM¹, M.N. SIDDIQUI³, S.M. RAIHANUN-NABI⁴, S. AKTAR¹, AND S.R. DAS¹

¹Department of Biochemistry and Molecular Biology, Hajee Mohammad Danesh Sceinece and Technology University, Dinajpur-5200, Bangladesh

²The United Graduate School of Agriculture, Faculty of Agriculture, Iwate University, 3-18-8 Ueda,

Morioka, Iwate 020-8550 Japan

³Department of Biochemistry and Molecular Biology, Bangabandhu Sheikh Mujibur Rahman Agricultural University, Gazipur-1706, Bangladesh

⁴Department of Biotechnology, Bangabandhu Sheikh Mujibur Rahman Agricultural University, Gazipur-1706, Bangladesh ^{*}Corresponding author's email: sayed bmb@yahoo.com

Abstract

The aim of this study was to investigate the allelopathic effects of *L. siribicus* extract on seed germination and seedlings growth of wheat as well as to identify potential allelochemical. The different concentration (5, 10 and 15%) of aqueous extract were applied during the time of sowing and at 5 days after sowing of wheat seed. *L. siribicus* extract showed concentration and time - depending activity. Different concentration of aqueous extract inhibited seed germination, seedlings growth, when extracts were applied during the time of seed sowing. The stimulatory effect of seedlings growth were found for 5 % aqueous extract, in contrast 10 and 15% extract inhibited seedlings growth, when extracts were applied at 5 days after sowing. Apart from, 4-hydroxy benzoic acids affected seedlings growth irrespective of application time. The weight of dry matter of wheat seedlings were increased for 5% than 10 and 15% extracts. Thin layer chromatography suggested that the presence of 4-hydroxy benzoic acid including other allelopathic and growth regulatory compounds inhibited germination and seedlings growth. Mineral composition was determined and its might have some stimulatory effect on seedlings growth. It was interesting that 5% extract inhibited germination and seedlings growth, when it was applied during the time of seed sowing, but stimulated seedling growth, when it was applied at 5 days after sowing. The extract of this plants can be used either for bioherbicide as well as growth stimulatory agents for the organic farming system. To find out molecular mechanism behind it, further research is to be done.

Key words: Allelopathic, Leonurus siribicus, Germination, Wheat, Chromatography.

Introduction

The term allelopathy was first defined as the influence of one plant to another plant by releasing chemicals (Molish, 1937). The chemicals releases from one plant and which has direct or indirect beneficial or harmful effect on other plant is called allelochemicals (Rice, 1984). A substantial number of allelochemicals have been identified but most of these are secondary plant metabolites which belonging to the groups of terpenoids, phenolic compounds, long chain fatty acids, organic cyanides, organic acids, alakaloids and others (Macias et al., 2001; Oleszek & Stochmal, 2002). Organic acids are major water soluble allochemicals that can be inhibited seedlings growth, by altering nutrient uptake and transport, by reducing chlorophyll content (Baziramakenga et al., 1994). These organic acids, especially phenolic acids, such as cinnamic, vanillic, coumaric, and benzoic acid have been isolated and identified as allelochemicals (Ohno et al., 2001; Yu et al., 2003; Asao et al., 2003; Hao et al., 2006; Lee et al., 2006; Wu et al., 2008a,b). 4-hydroxy benzoic acid (HBA) one of the secondary plant metabolites inside the plant which is potential phytotoxic allelochemicals (Bolwell et al., 1986; Wu et al., 2001; Yu et al., 2003). This compound has also been identified and isolated in Leonurus siribicus L. (Sheng-Ming et al., 2006). They also isolated various phenolic compounds like 4-hydroxythiophenol, syringic acid, apigenin, genkwanin, isoquercitrin, rutin. In another studied showed that syringic acid and 4hydroxybenzoic acid are closely related to allelopathic effect on some plants (Sasikumar et al., 2001). L. sibiricus L. (Lamiaceae), plant native of India and now naturalized in South America, contains terpenoids and phenolic substances with demonstrated allelopathic effects. It is the common weeds grown in crop field, locally called "Honeyweed" or Siberian motherwort, is an annual or biennial herbaceous plant with upright stems that grown in central and Southwest Asia (Sheng-Ming et al., 2006). L. siribicus is also commonly grown in crop filed in Bangladesh. L. sibiricus L. leaves have potential allelopathic effect on germination and seedlings growth of Raphanus sativus, Lactuca sativa, and Lepidium sativum (Almeida et al., 2008) and on Solanum melongena, Abelmoschus esculentus, Amaranthus tricolor and Cucumis sativus In vitro (Sayed et al., 2012). It has been studied that leaves of L. siribicus have four major flavonoids (quercetin-3- O-a-L-rhamnopyranosyl- (1>6)-b-D-galacto pyranoside; rutin; hyperin, and isoquercetrin) and of three minor flavonoidic compounds (genkwanin, 3-hydroxy genkwanin, and quercetin) which might be inhibited the seed germination and seedling growth Raphanus sativus, Lactuca sativa, and Lepidium sativum (Almeida et al., 2008). It is important thing that HBA has been found in L. sibiricus. On the other hand, it has been reported that HBA has allelopathic effect on some plant, but no one did identify HBA as allelochemicals from L. sibiricus L. Although, various research works have been conducted with its medicinal value but research data are not available on its

allelopathic effect on cereal crops like wheat. Thus, the present study was conducted in order to investigate the allelopathic effect of *L. siribicus* on seed germination and seedling growth of wheat as well as identification of potential allelochemicals.

Materials and Methods

Experimental site, Collection of Leonurus siribicus and wheat seeds: The experiment was conducted at the Laboratory, Department of Biochemistry and Molecular Biology, Hajee Mohammad Danesh Science and University, Dinajpur, Department Technology of Biochemistry and Molecular Biology, Bangabandhu Sheikh Mujibur Rahman Agricultural University, Gazipur and Department of Agricultural Chemistry, Bangladesh Agricultural University, Myemensingh, Bangladesh from November 2012-June 2014. Aerial parts of L. siribicus were collected from different agricultural fields of Ataikula (24° 2' 0" North, 89° 24' 0" East) and Atghoria (24.1333°N 89.2500°E) under the district of Pabna, Bangladesh in October, 2012. The collected plants were washed gently with tap water to remove the contaminants like soil and other hazard and kept it oven for drying in a constant 60°C temperature until complete drying was ensured. Wheat seeds (Shatabdi cultivar) were collected from Wheat Research Institute, Dinajpur, Bangladesh. The purity and germination percentages of these seeds were 90% and 85-95% respectively.

Preparation of plant extracts and 4-hydroxy benzoic acid solutions: Dried aerial parts of L. siribicus were cut into small pieces and ground by mini grinder machine. The ground powder were kept in polythene bag with its mouth properly closed at 4°C until extraction. Aqueous extract of L. siribicus was prepared following the previously stated protocol (Sayed et al., 2012; Aktar et al., 2012; Roy et al., 2012). In brief, the ground powder of L. siribicus species was weighted as 5, 10 and 15 g using electronic digital balance and powder were soaked overnight in 100 ml distilled water in a clean beaker. The leachate were filtered through a muslin cloth and squeezed by pressing with hands, thereafter, the filtrate was again filtered through Whatman No.1 filter paper to separate the suspended particles. The filtrate obtained after filtering was 5, 10 and 15% extract used for the study. Different concentration of 4-hydroxy benzoic acid (HBA) solution was prepared following previously stated by Hussain et al., 2010. In brief, HBA was obtained from Sigma Chemical Company (Saint Louis, Missouri 63103, USA). The stock solutions of HBA was made by water: methanol (80:20) and the methanol was evaporated by rotary evaporator, finally concentration was adjusted to 5, 10 and 15 mM. The pH of these solutions was adjusted at 6. The control treatment was prepared by water and methanol.

Experimental design and treatment details: The experiment was designed following by Complete Randomized Design (CRD) with three replications where different concentration of *L. siribicus* extracts and HBA were applied during the time and at 5 days after sowing

(DAS) of wheat seeds. The treatments were control (only distilled water), 5%, 10%, &15% *L. siribicus* extract for one set of experiment and control (distilled water and methanol), 5, 10 &15 mM of HBA for the second set of experiment.

Seed sowing: Seeds of wheat (Shatabdi) cultivars were surface sterilized by dipping the seeds in 1% mercuric chloride solution for 2 min and rinsed thoroughly with sterilized water. Wheat seeds (50 numbers) from each treatment were subjected to germination test in Petri dishes lined with doubled layered filter paper at laboratory maintaining 12 hours day and night, 15-20°C temperature and 60-80% relative humidity until 15 days. About 20 ml of extracts and HBA of each were poured into the Petri dishes during the time of sowing and at 5 days after sowing of wheat seed, respectively. Also a control Petri dish in which only water was applied. Thereafter, filter papers were regularly moistened with distilled water.

Germination and growth bioassay: Percent germination was calculated on 15^{th} days as prescribed by ISTA (17) (Anonymous, 1993). The percent germination of each treatment was compared with the control using the equation stated by Islam & Kato-Noguchi (2013):

Germination (% of control) =
$$\frac{G_T}{G_O}$$
 X 100

where, G_T = average number of germinated seed with treatment at the same time of measurements, G_0 = average number of germinated seed with control in each time of measurements.

Shoot and root length were measured on 15th days from three randomly selected normal seedlings. Average of three root length was calculated and expressed in centimetre. The growth promotion or inhibition was calculated using the following equation previously described by Islam & Kato-Noguchi (2012).

The randomly selected three normal seedlings that were used for measuring root and shoot length used for recording dry weight of seedlings and expressed in grams. Dry weight of three seedlings was recorded after drying in oven maintained at 65°C temperature for 72 hours. The dried seedlings were weighed and expressed in grams.

Preparation of *Leonurus siribicus* **extract and Thin Layer Chromatography:** For preparation of extract, 2 g dried and powdered was taken in a thimble and 50 mL distilled water was added in soxhlet apparatus. The extracton was continued for about 24 hours in a water bath keeping the temperature not more than $65^{\circ}C \pm 2^{\circ}C$. The extract was collected from soxhlet apparatus and the thimble was washed. The leaf extract was preserved in a conical flask for further use. Thin layer chromatography of this extract was done and it was then developed in a TLC tank containing (ethyl acetate: benzene=4:1) selected mixed solvent and R_f values of colored spots under iodine vapor was determined.

Inhibition or promotion =
$$(1 - \frac{\text{Length of shoot or root with treatment}}{\text{Length of shoot or root with control}}) X 100$$

Mineral composition of *Leonurus siribicus*: The study was concerned with the analysis of essential minerals i.e., Ca, Mg, P, S, K, Cu and Mn, in *L. siribicus* were determined by Hunter Method (1984) and Cu and Mn by wet oxidation methods as described by Jackson (1973).

Statistical analysis: The data were subjected to two-way analysis of variance (ANOVA) by GraphPad Prism 6.0 (GraphPad Software, Inc., LaJolla, California, USA).

Results

The aqueous extract of L. siribicus significantly inhibited seed germination when they were applied during the day of seed sowing. At 5, 10 and 15% extract showed the germination 31.68, 30.19 and 5.78%, respectively. In contrast, germination inhibitory activity was not observed at 5 days after sowing and showed 100% germination of wheat seeds (Fig. 1). On the other hands, 5 mM HBA was not inhibited germination while 10, 15 mM HBA inhibited seed germination when it was applied during seed sowing. At 5, 10 and 15 mM HBA had no any significant effect on seed germination, when it was applied at 5 DAS (Fig. 2). The two way ANOVA analysis showed that the main effects were sowing time and the interaction of sowing time and concentration on germination significant (p<0.001; p<0.05) for extract (Table 1) while concentration and the interaction between concentration and sowing time were significant (p<005) for HBA (Table 2). It is interesting that seedlings growth were stimulated by 5% and reduced by 10, and 15% aqueous extract when it was applied at 5 days after sowing (DAS)(Figs. 3&4). The two way analysis of variance (ANOVA) showed that the effects of extract concentration, seed sowing time and their interactions were significant at p<0.001, p<0.01 and p<0.05, respectively (Tables 3 and 4). HBA retarded the seedlings growth (shoot and root) irrespective of application time

 Table 1. Analysis of variance (ANOVA) for the effects of concentration and sowing time on the germination percent of wheat by aqueous extract of L. siribicus

of wheat by aqueous extract of <i>L</i> . subleus.				
Source of variation	df	% Germination		
Concentration	2	547.8 ^{NS}		
Sowing time	1	30524***		
Concentration $ imes$ Sowing time	2	729.5*		
Error	4	160.5		
Notes: NS = Not significant; *** Significant p< 0.001; * p<0.05				

 Table 2. Analysis of variance (ANOVA) for the effects of concentration and sowing time on the germination percent of wheat by aqueous extract of L. siribicus.

Source of variation	df	% Germination		
Concentration	2	1493*		
Sowing time	1	2735 ^{NS}		
Concentration $ imes$ Sowing time	2	2414*		
Error	4	357.3		

Notes: NS = Not significant; * Significant p<0.05

(Figs. 5 and 6). Although 5 mM HBA had little effects while 10 &15 mM HBA showed more or less similar significant (p<0.05) effect on seedlings growth (Table 4). But it was shown inhibitory effect of seedlings growth only 10 and 15% extracts when it was applied at 5 DAS. Surprisingly, 5% extracts showed stimulatory activity of seedlings growth.

The different concentration of aqueous extracts reduced the dry matter of wheat seedlings than control when it was applied during the seed sowing. In contrast, control treatment and 5% extract were not reduced the dry matter while 10 and 15% reduced the dry matter when it was applied 5 DAS (Fig. 7). The two way analysis of variance (ANOVA) showed that the effects of concentration, sowing time and their interactions were significant at p<0.01 and p<0.05 (Table 5). Thin layer chromatography (TLC) was performed to identify allelochemical from methanol extract of L. siribicus. For conducting the thin layer chromatography, HBA was used as standard with methanol extract of L. siribicus. Methanol extract showed similar spot with the standard of HBA (Fig. 8), indicated HBA was present in methanol extract, because R_f value was 0.96 in both cases. Although another two additional spots were found, but it was not identified. It might be phenolic or flavonoids compounds. The aqueous extract of L. siribicus were applied to investigate the effect of dry weight of wheat seedlings. According to our data, it was found that different concentration of extract significantly reduced dry weight of seedlings when extract were applied during seed sowing. It is notably that dry weight of wheat seedlings were increased significantly for 5 % of aqueous extract and reduced for 10 and 15% extract where it was applied at 5 DAS. Mineral composition was determined using ground powder of L. siribicus plant to investigate stimulatory activity on plant growth (Table 6). According to our data, P and Ca were found in higher than other minerals.

Table 3. Analysis of variance (ANOVA) for the effects of concentration and sowing time on the shoot and root growth of wheat by aqueous extract of *L. siribicus*.

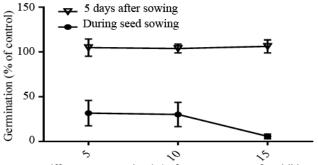
		% Inhibition		
Source of variation	df	Shoot growth	Root growth	
Concentration	2	7759**	5880***	
Sowing time	1	15979**	13359**	
Concentration \times Sowing time	2	1113*	2135*	
Error	4	170.2	454.4	

Notes: ***Significant p<0.001; ** p<0.01; *p<0.05

Table 4. Analysis of variance (ANOVA) for the effects of concentration and sowing time on the shoot and root growth of wheat by 4-hydroxy benzoic acid.

		% Inhibition		
Source of variation	df	Shoot growth	Root growth	
Concentration	2	982.0*	2166**	
Sowing time	1	137.7 ^{NS}	7.044^{NS}	
Concentration \times Sowing time	2	29.18 ^{NS}	177.9 ^{NS}	
Error	4	247.2	1292	

Notes: NS = Not significant; * Significant p<0.05; ** Significant p<0.01



Different concentration (%) of aqueous extract of L.Siribicus

Fig. 1. Effect of aqueous extract of *L. siribicus* on seed germination of wheat during seed sowing and at 5 days after seed sowing. Each value is the average of 3 measurements; bar indicates mean \pm SD.

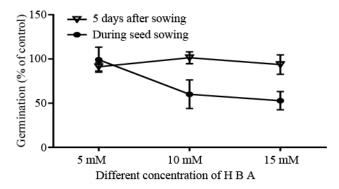


Fig. 2. Effect of different concentration of 4-hydroxy benzoic acid (HBA) on seed germination of wheat during seed sowing and at 5 days after seed sowing. Each value is the average of 3 measurements; bar indicates mean \pm SD.

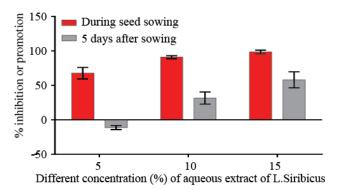


Fig. 3. Effect of aqueous extract of *L. siribicus* on shoot growth of wheat seedlings during seed sowing and at 5 days after sowing. Each value is the average of 3 measurements; bar indicates mean \pm SD.

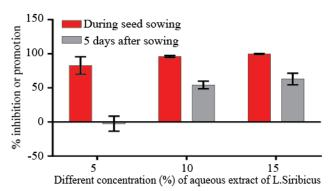


Fig. 4. Effect of aqueous extract of *L. siribicus* on root growth of wheat seedlings during seed sowing and at 5 days after sowing. Each value is the average of 3 measurements; bar indicates mean \pm SD.

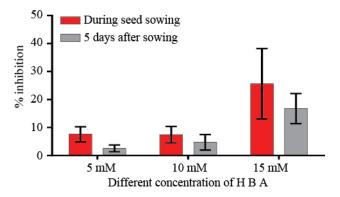


Fig. 5. Effect of different concentration of 4-hydroxy benzoic acid (HBA) on shoot growth of wheat seedlings during seed sowing and at 5 days after seed sowing. Each value is the average of 3 measurements; bar indicates mean \pm SD.

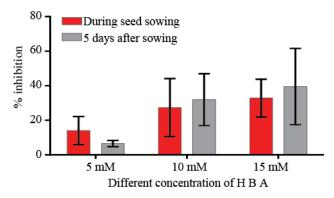


Fig. 6. Effect of different concentration of 4-hydroxy benzoic acid (HBA) on root growth of wheat seedlings during seed sowing and at 5 days after seed sowing. Each value is the average of 3 measurements; bar indicates mean \pm SD.

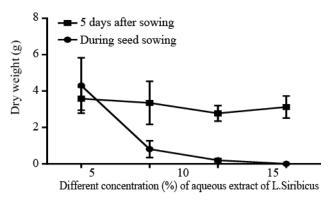


Fig. 7. Effect of aqueous extract of *L. siribicus* on dry matter of wheat seedlings. Each value is the average of 3 measurements; bar indicates mean \pm SD.

 Table 5. Analysis of variance (ANOVA) for the effects of concentration and sowing time on the dry matter of wheat seedlings by aqueous extract of L. siribicus.

df	Dry matter (g)	
2	23.74*	
1	21.25*	
2	13.86**	
4	1.917	
	2	

Notes: ** Significant p< 0.01; * p<0.05

Table 6. Mineral composition of <i>L. siribicus</i> (mean ± SD).							
Minerals (ppm)							
Р	S	Cu	Mn	K	Ca	Mg	
1.76 ± 2.3	1.576 ± 0.43	0.075 ± 0.02	0.054 ± 0.01	0.10 ± 0.04	14.59 ± 3.0	1.52 ± 0.35	




Fig. 8. TLC showing a distinct spot of 4- hydroxy benzoic acid using methanol extract of *Leonurus siribicus* L.

Discussion

Our results were similar with previously studied by Almeida, et al., 2008 and they found that both of aqueous and methanol extract of L. siribicus significantly inhibited seed germination of Lactuca sativa. Another study was stated that aqueous, ethanol and acetone extract of L. siribicus reduced the germination rate of some vegetables seed (Sayed et al., 2012). Methanol extracts reduced or delayed the germination of some weed seeds (Islam & Kato-Noguchi, 2014). It was interesting that aqueous extract of L. siribicus did not show any inhibitory effect of seed germination irrespective of concentration when it was applied 5 DAS. The aqueous extract of L. siribicus adversely inhibited initial shoot and root growth of wheat seedlings when it was applied during time of seed sowing. In this regards there were supporting data that this species (L. siribicus) introduced into the environment radical exudates that increased the germination of rice, wheat and mustard depending on concentration (Mandal, 2001); the aqueous extract of its leaves inhibited the corn germination and the growth of tomato seedlings (Almeida et al., 2003). It was shown that the inhibitory effect on seed germination due to some flavonoids and phenolic compounds (Mandal, 2001 and Almeida et al., 2008). Recently, published report stated that flavonoids like 3'-OH-genkwanin and quercetin showed the stronger anti-germinative activity that was isolated from both of aqueous and methanol extract of L. siribicus (Almeida et al., 2008). A substantial number of allelochemicals have been identified but most of these are secondary plant metabolites which belonging to the groups

of terpenoids, phenolic compounds, long chain fatty acids, organic cyanides, organic acids, alakaloids and others (Macias *et al.*, 2001; Oleszek & Stochmal, 2002). Our results also strongly suggested that some toxic compounds or allelo-chemicals were present in aqueous extract that inhibited seed germination of wheat depending on application time. Intriguingly 5, 10 and 15 mM HBA reduced the germination when it was applied during the sowing time. These data strongly revealed that HBA is one of the allelochemicals that was reduced the germination (Shann & Blum, 1987).

Seedlings growth of wheat were significantly retarded by 5, 10 and 15% of aqueous extract, when extract were applied during seed sowing. This results were agreed with previously studied by Mandal (2001); Almeida, et al. (2008); Sayed, et al. (2012) and Islam & Kato-Noguchi., (2014). Root exudates of L. siribicus showed inhibitory effect on initial growth of rice, wheat and mustard seedlings depending on concentration (Mandal, 2001). In addition that seedlings growth of some vegetables were significantly retarded by aqueous, ethanol and acetone extracts (Sayed et al., 2012). Besides that, both aqueous and methanol extract shown inhibitory effect of seedling growth of Raphanus sativus, Lactuca sativa, Lepidium sativum and some weed seeds (Almeida et al., 2008 and Islam & Kato-Noguchi, 2014). It has been studied that initial growth of seedlings were reduced by some flavonoids compound like rutin, isoquercetrin and 3'-OH-genkwanin that were identified in both aqueous and methanol extract of L. siribicus (Almeida et al., 2008). The inhibitory activity of different concentration of extract suggested that probably the active allelochemicals or flavonoids affected the cellular lengthening mechanisms (Hoagland & Williams, 2004) and possible detoxification mechanisms might have happened. According to our experimental results, it was suggested that lower (5%) and higher (10 or 15%) concentration of aqueous extract showed stimulatory and inhibitory effect on initial growth of wheat seedlings, respectively. This results were fully agreed with the findings that was previously studied by Mandal, (2001). It was found that root exudate of L. siribicus showed concentration dependent activity, that is, low concentration showed stimulatory activity of initial growth of rice, wheat and mustard. Mandal (2001) stated that caffeic acid was found in L. siribicus showed inhibitory effect at the concentration of 500, 250 and 125 ppm; after that (lower concentration) it showed stimulatory effect. Caffeic acid is produced from cinnamic acid which is produced from the shikimic acid pathway and widely distributed among the plant kingdom (Mandal, 2001). Our findings suggested that low concentration (5%) of aqueous extract can be applied for stimulating the initial growth of wheat seedlings to achieve final maximum yield. On the contrary, higher concentration (10, 15%) might be used for controlling weed in wheat field. For proper management of weeds and crops, the allelopathic

compounds should be tested in various combinations for their activity. Our results were agreed with previous data studied by Sayed et al. (2012). These data were strongly correlated with our above data that 5% aqueous extract of honeyweed (L. siribicus) had stimulatory rather than inhibitory effect on seedling growth of wheat, when it was applied at 5 days after sowing. Shoot and root growth were adversely affected by HBA when it was applied irrespective of time. These findings were very much similar with previously stated that HBA reduced the growth of Lactuca sativa (Hussain et al., 2010). It is notably that HBA in addition to other phenolic compounds like 4hydroxythiophenol, syringic acid, apigenin, genkwanin, isoquercitrin, rutin were identified by Sheng-Ming, et al. (2006) from methanol extract of L. siribicus. To the best of our knowledge, although, HBA was first identified by Sheng-Ming, et al. (2006) in methanol extract of L. siribicus, but no one mention allelopathic properties of its due to HBA. So far we know, it is the first and noble findings that HBA was identified in methanol extract of L. sirbicus as potential alleochemical. To support the TLC result, we applied different concentration (1-5%) of commercial HBA to see the effect of seed germination and seedlings growth of wheat and found inhibitory effect of germination and seedlings growth. It has been studied that HBA interfere with enzymatic system as well as the major physiological processes like phytohormone activity, mineral uptake, plant water balance and stomatal function, photosynthesis, respiration, organic synthesis of certain compounds and flow of carbon (Einhellig, 1995 &1986). However, they may not alter cell division or directly affect gene translation. The most important and first action site of HBA to interfere the plant growth is plasma membrane. They reduced the transmembrane electrochemical potential with the immediacy and extent of that action depending on the concentration and lipid solubility of the compound (Glass, 1973). All of these minerals may be contributed to stimulate the seedling growth, although no reports were found in favour of this argument. It has been well documented that phenolic acids suppress absorption of phosphate, potassium, nitrate, and magnesium ions, and overall changes in tissue content of mineral ions are one of the effects on plants grown with phenolic acids in the growth medium (Alsaadawi et al., 1986; Balke, 1985; Baziramakenga, et al., 1994; Bergmark et al., 1992; Booker, et al., 1992; Glass, 1973,1974; Kobza & Einhelling, 1987). So, it may be concluded that allelochemicals suppressed the mineral absorption of wheat seedlings in higher concentration of L. siribicus (10, 15%), but at lower concentration (5%), it's contributed all of these minerals to stimulate the growth.

Conclusions

Now it is very clear that, *L. siribicus* has both stimulatory and inhibitory effect on seedling growth of wheat. It may be applicable for other crops for stimulating initial growth of seedlings. On the contrary, 10 or 15% aqueous extract might be applied to control weed in crops field, if it can be applied at 5 DAS. In this case, further

intensive study are to be needed to find out inhibitory and stimulatory effect of *L. siribicus* extract on weeds and crops, respectively.

Acknowledgements

We are grateful to Professor Dr. Hari Pada Seal, Department of Agricultural Chemistry, Bangladesh Agricultural University, Mymensingh-2202, Bangladesh for the technical support of thin layer chromatography to identify allelochemical. We are also thankfully acknowledged to staffs of Soil Resource Development Institute (SRDI), Dinajpur, Bangladesh for their cooperation of minerals analysis. The author would like to take the privilege to express his heartfelt indebtedness to staff members of Wheat Research Centre, Dinajpur, Bangladesh for supplying wheat seed for this experiment.

References

- Aktar, S., M.A. Sayed, M.R. Islam, B. Roy and M.A. Hossain. 2012. Growth regulatory activities of different extracts of *Tinospora cordifolia* on some vegetable seeds with their chemical investigation. J. Environ. Sci. & Nat. Resources, 5(1): 133-140.
- Almeida, L.F.R., M.E. Delachiave, M. Sannomiya, W. Vilegas, L.C.S. Santos, E. Mancini and V.D. Feo. 2008. *In vitro* allelopathic potential of *Leonurus sibiricus* L. leaves. *J. Plant Interactions*, 3(1): 39-48.
- Almeida, L.F.R., M.E.A. Delachiave, J.F. Braga and S.Z. Pinho. 2003. Ac,a o alelopa' tica de extratos aquosos de rubim (*Leonurus sibiricus*) na germinac,a o e desenvolvimento inicial de alface, tomate e milho. IX Congresso Brasileiro de Fisiologia Vegetal, Atibaia-SP, Brasil, 12-20 September, p. 56.
- Alsaadawi, I.S., S.M. Al-Hadithy and M.B. Arif. 1986. Effects of three phenolic acids on chlorophyll content and ions uptake in cowpea seedlings. *J. Chem. Ecol.*, 12: 221-227.
- Anonymous. 1993. International rules for seed testing (ISTA). *Seed Sci. and Tech.*, 21: 141-186.
- Asao T., K. Hasegawa, Y. Sueda, K. Tomita, K. Taniguchi, T. Hosoki, M.H.R. Pramanik and Y. Matsui. 2003. Autotoxicity of root exudates from taro. *Scientia Horticulturae*, 97: 389-396.
- Balke, N.E. 1985. Effects of allelochemicals on mineral uptake and associated physiological processes. *ACS Symposium Series* 268: 161-178.
- Baziramakenga, R., R.R. Simard and G.D. Leroux. 1994. Effects of benzoic and cinnamic acids on growth, mineral composition, and chlorophyll content of soybean. J. Chem. Ecol., 20: 2821-2833.
- Bergmark, C.L., W.A. Jackson, R. J. Volk and U. Blum. 1992. Differential inhibition by ferulic acid of nitrate and ammonium uptake in *Zea mays L. Plant Physiol.*, 98: 639-645.
- Bolwell, G.P., C.L. Cramer, C.J. Lamb, W. Schuch and R.A. Dixon. 1986. L-phenylalanine ammonia-lyase from *Phaseolus vulgaris*: modulation of the levels of active enzyme. *Planta*, 169: 97-107.
- Booker, F.L., U. Blum and E.L. Fiscus. 1992. Short-term effects of ferulic acid on- ion uptake and water relations in cucumber seedlings. *J. Expt. Bot.*, 43: 649-655.
- Einhellig, F.A. 1986. Mechanisms and modes of action of allelochemicals. In: Putnam, A. and Tang, C. S. (Eds.), *The Science of Allelopathy*. John Wiley and Sons, Inc., New York, NY, 171-188.
- Einhellig, F.A. 1995. Mechanisms of action of allelochemicals in allelopathy. *ACS Symposium Series*, 582: 96-116.

- Glass, A.D.M. 1973. Influence of phenolic acids on ion uptake. I. Inhibition of phosphate uptake. *Plant Physiol.*, 51: 1037-1041.
- Glass, A.D.M. 1974. Influence of phenolic acids on-ion uptake. III. Inhibition of potassium absorption. J. Expt. Bot., 25: 1104-1113.
- Hao, Z.P., Q. Wang, P. Christiea, and X.L. Li. 2006. Allelopathic potential of watermelon tissues and root exudates, *Scientia Horticulturae* DOI: 10.1016/j.scientia.2006.12.030.
- Hoagland, R.E. and R.D. Williams. 2004. Bioassays-useful tolls of the study of allelopathy. In: (Eds.): Macias, F.A., Galindo, J.C.G., Molinillo, J.M.G., Cutler, H.G. Allelopathy: Chemistry and mode of action of allelochemicals. Boca Raton (FL): CRC Press. p. 315-341.
- Hunter, A.H. 1984. Soil fertility analytical service in Bangladesh Consultancy Report Agricultural Research Project- Phase II, BARC, Bangladesh.
- Hussain, M.I., L. Gonzalez and M.J. Reigosa. 2010. Phytotoxic effects of allelochemicals and herbicides on photosynthesis, growth and carbon isotope discrimination in *Lactuca* saliva. Allelopathy J., 26(2): 157-174.
- Islam, A.K.M.M. and H. Kato-Noguchi. 2012. Allelopathic potentiality of medicinal plant *Leucas aspera*. *Intl. J. Sustain. Agric.*, 4: 1-7.
- Islam, A.K.M.M. and H. Kato-Noguchi. 2013. Plant growth inhibitory activity of medicinal plant Hyptis suaveolens: Could allelopathy be a cause? *Emirates J. Food Agric.*, 25: 692-701.
- Islam, A.K.M.M. and H. Kato-Noguchi. 2014. Allelopathic activity of *Leonurus siribicus* on different target species. J. *Food*, Agric. & Environ., 12(2): 286-289.
- Jackson. M.L. 1973. Soil and chemical analysis, pp: 106-190.
- Kobza, J. and F.A. Einhellig. 1987. The effects of ferulic acid on the mineral nutrition of grain sorghum. *Plant and Soil*, 98: 99-109.
- Lee J.G., B. Y. Lee and H. J. Lee. 2006. Accumulation of phytotoxic organic acids in reused nutrient solution during hydroponic cultivation of lettuce (*Lactuca sativa* L.), *Scientia Horticulturae*, 110: 119-128.
- Macias, F.A., J.M.G. Molinillo, J.C.G. Galindo, R.M. Varela, A.M. Simonet and D. Castellano. 2001. The use of allelopathic studies in the search for natural herbicides. In: *Allelopathy in Agroecosystems*, (Eds.): R.K. Kohli, H.P. Singh and D.R. Batish, Food Products Press an Imprint of the Howarth Press, Inc. New York-Lon -don-Ox ford: 237-256.
- Mandal, S. 2001. Allelopathic activity of root exudates from Leonurus sibiricus L. (Raktodrone). Weed Biol. and Manage, 1: 170-175.

- Molish, H. 1937. Der Einflus einer Pflanze auf die andere, Allelopathie. Verlag von Gustav Fisher, Jena, Germany. English translation. (2001). L.J. La Fleur, M.A.B. Mallik (translators): Influence of one plant on another, Scientific Publishers, Jodhpur.
- Ohno, S., K. Tomita-Yokotani, S. Kosemura, M. Node, T. Suzuki, M. Amano, K. Yasui, T. Goto, S. Yamamura and K. Hasegawa. 2001. A species-selective allelopathic substance from germinating sunflower (*Helianthus annuus* L.) seeds, *Phytochem.*, 56: 577-581.
- Oleszek, W. and A. Stochmal. 2002. Triterpenesaponins and flavonoids in the seeds of trifolium species. *Phytochem.*, 61: 165-170.
- Rice, E.L. 1984. *Allelopathy*. 2nd eds., Academic Press, New York, pp. 421.
- Roy, B., B.C. Sarker, M.R. Ali, S.R. Das and M.A. Sayed. 2012. Seed germination and seedling growth of two vegetables in responses to aqueous extract of four herbal plant leaves. J. Environ. Sci. & Natural Resources, 5(1): 141-150.
- Sasikumar, K., C. Vijayalaksmi and K.T. Parthiban. 2001. Allelopathic effects of four eucalyptus species on redgram (*Cajanus cajan*). J. Trop. Agric., 39: 134-138.
- Sayed, M.A., M.M. Haque, B. Roy, S.M.J. Hossain and S.R. Das. 2012. Allelopathic effects of different extracts of honeyweed (*Leonurus siribicus*) on seeds germination and seedlings growth of some selected vegetables. *J. Nat. Prod.*, 5: 243-250.
- Shann, J. R. and U. Blum. 1987. The uptake of ferulic and phydroxybenzoicacids by Cucumis sativus. *Phytochem.*, 26: 2959-2964.
- Sheng-Ming, P., D. Hsiou-Yu, C. Wen-Liang and L. Hang-Ching. 2006. Phenols from the Aerial Parts of *Leonurus* sibiricus. The Chinese Pharma. J., 58: 35-40.
- Wu, H., T. Haig, J. Pratley, D. Lemerle and M. An. 2001. Allelochemicals in wheat (*Triticum aestivum* L.): variations of phenolic acids in shoot tissues. J. Chem. Ecol., 27: 125-135.
- Wu, H.S., D.Y. Liu, N. Ling, W. Bao, R. R. Ying, Y.H. Ou, Z.H. Huo, Y.F. Li and Q.R. Shen. 2008a. Allelopathic role of artificially applied vanillic acid on *In vitro Fusarium* oxysporum f. sp. Niveum. Allelochem, J., 22: 111-122.
- Wu, H.S., R. Waseem, J.Q. Fan, Y.G. Sun, W. Bao and Q.R. Shen. 2008b. Cinnamic acid inhibits growth but stimulates production of pathogenesis factors by *In vitro* cultures of *Fusarium oxysporum* f. sp. *niveum. J. Agric. Food Chem.*, 56: 1316-1321.
- Yu, J.Q., F.Y. Su and F.Z. Ming. 2003. Effects of root exudates and aqueous root exudates of cucumber (*Cucumis sativus*) and allelochemicals, on photosynthesis and antioxidant enzymes in cucumber, *Biochem. System. Ecol.*, 31: 129-139.

(Received for publication 18 May 2015)