EFFECT OF FOUR PLANT EXTRACTS AGAINST TROGODERMA GRANARIUM AND TRIBOLIUM CASTANEUM

GUL MAKAI PANEZAI, MARIAM JAVAID^{*}, SADAF SHAHID, WASIA NOOR, ZOHRA BIBI AND AMBREEN EJAZ

Department of Zoology, SardarBahadur Khan Women's University, Quetta-87300, Pakistan *Corresponding author's email: maryam_javed1@hotmail.com

Abstract

The storage of food products and grains against creepy-crawly creatures that damage the crops is a serious problem throughout the World. The study was conducted to evaluate the effect of four plants extract Peppermint (Mentha piperita), Thyme (Thymus vulgaris), Rosemary (Rosmarinus officinalis) and Lemon blam (Melissa officinalis) against two pests Trogoderma grananium and Tribolium castaneum to check the percent mortality rate of larvae and adults. For the preparation of extract fresh leaves of concern plants were collected and dried. The dried leaves were grinded and each plant samples (5grams) were soaked in 100 ml of ethanol. The liquid extracts were filtered and poured for experimental purpose. Three replications were made for each treatment. Statistical analysis was done by RCB method and package used for calculation was M-statC. Results revealed that all the plants extract had lethal effect against adults and larvae of both stored pests as compared to control treatment. Rosmarinus officinalis extract was the most efficient against the adults of both stored grain pests, causing 58.67% mortality in Tribolium castaneum and 80.00% mortality in Trogoderma grananium. Similarly, Rosmarinus officinalis also showed maximum mortality against Tribolium castaneum larvae (58.67%) and Trogoderma grananium larvae (65%). It is concluded from the above results that Rosmarinus officinalis showed the highest mortality rate against larvae and adult of both stored grain pests. Insecticidal effects of plants extract have been considered to be most effective and accessible to control several insect pests. This biological method for controlling stored grain pest is an efficient technique as compared to chemical method because of their high toxicity that affects the quality of crop and very costly which is not affordable.

Key words: Mortality, Pest, Stored grains, Plant extract, Tribolium castaneum, Trogoderma grananium.

Introduction

The storage of food products and grains against creepy-crawly creatures that damage the crops is a serious problem (Haq et al., 2005). It is being calculated that approximately 11 to 26% of the globe harvested food is shattered per year by insects and pests. According to the recent estimation about 8% of total grain production of the world is get affected by insects and pest infestations. Due to this problem there is an imperative need to build up friendly environmental techniques which must have ability to substitute the highly toxic chemicals. Damage of many stored food products and grain is a very serious problem throughout the globe especially in developing countries (Hasan et al., 2006). Many of the stored grain products get affected from insects; they not only damage grains in stores but also during shipping and transportation of stored grains. It has been estimated that about 10- 40% stored grains in granaries houses and products get damaged due to these pests. Moreover, these insects also reduce the quality of grains (Shaaya et al., 2009). Many pests affect the embryos of stored grain that reduce the protein content of particular grain as well as it also lowers the germination percentage of seeds (Upadhyay & Ahmad, 2011). Among many stored grain pest, Trogoderma granarium commonly named as khapra beetle, (a member of Order Coleoptera, Family Dermestidae) is thought to be one of the most a severe primary pest of foodstuffs which may include various leguminous crops. It is originated from India and then spread to other continents like Africa, Europe, South America and East Asia (Hasan et al., 2006). Khapra beetle, T. granarium affect both quality and quantity of

wheat during storage. Trogoderma granarium is a major threat to stored wheat, which is considered as one of the 100 most invasive pests in the world. It is reported that damages caused by T. granarium range from 0.3 to 2.6% over a period of 2-11 months of storage (Irshad et al., 1988). This beetle sustains its presence in very small numbers and is capable to survive during long period of time in a dormant state (Dwivedi & Shekhawat, 2004). The rate of development and survival of different stage of khapra beetle vary considerably and it depends upon light, moisture, season, temperature and the species of host. Due to the result of high humidity Trogoderma granarium have 1-9 or more generation within one year (Ramzan & Chahal. 1986). Under favorable condition and temperature the egg, pupa and adult take about a week to develop, but larvae may take a month to develop into adult. Important stored grain pest Tribolium castaneum also known as red flour is belongs to Family Tenebrionidae. It is a worldwide pest of stored products (Weston & Rattlingourd, 2000). The Tribolium castaneum is of Indo-Australian origin and found in temperate areas, but in fact they survive in winter in only protected places, especially where there is a central heating system (Tripathi et al., 2001). Tribolium castaneum attacks stored grain & other food products including flour, cereals, pasta, biscuits, beans and nuts causing loss and damage. It may cause an allergic response, but is not known to spread disease or cause damage to structures and furniture (Belmain et al., 2001). A long history of using plant extracts to control insect pests and the compounds responsible for activity (Isman, 2006). Many plants extract containing essential oils and several bioactive chemicals which are toxic to stored-product pests

Tribolium castaneum and Trogoderma including granarium. The objective of present study was to check the efficacy of four different plant extracts Peppermint (Mentha piperita), Thyme (Thymus Vulgaris), Rosemary (Rosmarinus officinalis) and Lemon blam (Melissa officinalis) against two pests Trogoderma grananium and Tribolium castaneum. Botanical plants extracts are safe for the environment, easily used by farmers and affordable (Belmain et al., 2001). These botanical insecticides are more efficient against a restricted number of pests, easily biodegradable to certain harmless products and could lead to the development of diverse safe pest control agents (Kim et al., 2003).

Material and Methods

This research was conducted at research laboratory of Entomology, Sardar Bahadur Khan Women's University Quetta during March-December 2015.

Collection of plants: Fresh leaves of four plants, Peppermint (*Mentha piperita*), Thyme (*Thymus vulgaris*), Rosemary (*Rosmarinus officinalis*) and Lemon blam (*Melissa officinalis*) were collected in March, 2015 from Arid Zone Research Centre, Quetta.

Preparation of plant extract: For the preparation of plants extract fresh leaves of all concern plants were collected and air dried at room temperature. The dried leaves of concern plants were grinded and each plant sample (5g) was soaked in 100 ml of ethanol. Flasks were kept at room temperature for 10 days and covered with aluminum foil in order to prevent it from evaporation. The mixtures were shaken vigorously at 12-hour intervals to ensure proper soaking of the plant products. After 10 days each extract was finally evaporated to dryness. The residue was weighted and redissolved in the 100 ml ethanol again for 10 days. In the last session liquid extracts were filtered by using a fine cotton cloth and poured into spray bottles. These spray bottles were kept in the refrigerator for experimental purpose (Panezai *et al.*, 2015).

Bioassays: Glass jars were used (capacity 100 ml) for testing the effect of plant extracts against the mortality of *Trogoderma granarium* and *Tribolium castaneum*. All jars were sprayed with plant extracts except control group (not treated) before filling with wheat grains. All jars were filled with wheat (10g) and last larval instars of each insect were collected from infested wheat and released in the jar. The mouth of each jar was covered with muslin cloth to avoid escaping of larvae of concern insects. In total there were five treatments including control one. There were three replications for each treatment. Same procedure was applied for newly emerged adults. The mortality data was recorded at different timings after exposure at an interval of 24 hours (Omar *et al.*, 2012).

Statistical analysis

The data for percent mortality was subjected to statistical analysis using RCB. The package, used for the calculations, was M-StatC. LSD test (least significant test) was used for comparing means (Steels & Torrie, 1960) at the 5% significance level.

Results

The effect of different treatments has been carried out to test out the percent mortality on both the insects. Mean percent mortality of *Trogoderma granarium* and *Tribolium castaneum* was evaluated against different extract on different timings.

Percent mortality of Trogoderma granarium and Tribolium castaneum larvae: The data shows that mean percent mortality of Trogoderma granarium larvae against different experimental extract had significant effect on the mortality of Trogoderma granarium larvae. Maximum mean percent mortality was found in Rosmarinus officinalis extract which was 65.00%. Rosmarinus officinalis showed significant difference with Thymus Vulgaris and Melissa officinalis, whereas, nonsignificant difference with Mentha piperita. Mentha piperita extract showed second highest mortality with the mean percent mortality of 50%, which was nonsignificantly different from Melissa officinalis, Thymus Vulgaris and Rosmarinus officinalis. The average mortality of 36.67% was found in Melissa officinalis, which was significantly different from Rosmarinus officinalis, but had non-significant difference with Thymus Vulgaris and Mentha piperita. Minimum percent mortality of 33.33% was noticed in Thymus Vulgaris extract which showed non-significant difference with Melissa officinalis and significant difference with Rosmarinus officinalis. In control treatment no mortality was recorded which show significant differences with all plant extracts (Fig. 1; Table 1).

The mean percent mortality of Tribolium castaneum larvae against different treatments had significant effect on the mortality of Tribolium castaneum larvae. Highest mean percent mortality was shown by Rosemarinus officinalis which was 58.67%. It showed significant difference with Melissa officinalis and Mentha piperita and non-significant difference with Thymus vulgaris. Second highest mean percent mortality was shown by Thymus vulgaris which was 42.67%. It showed nonsignificant difference with Melissa officinalis, Mentha piperita and Rosemarinus officinalis. The average mortality was found as 36% in the Mentha piperita. It is significantly different from Rosemarinus officinalis and non-significantly differs from Melissa officinalis, and Thyme vulgaris. Minimum percent mortality of 26.67% was shown by Melissa officinalis extract which is significantly different from Rosemarinus officinalis and non-significantly difference from Mentha piperita and Thyme vulgaris. Control treatment shows non-significant difference with Melissa officinalis while show significant differences with all other plant extracts.

Percent-mortality-of-Trogoderma-granariumandTribolium-castaneum-adult:The data shows that meanpercent mortality of Trogoderma granariumadult againstdifferent experimental extract had significant effect on themortality of Trogoderma granariumadult.Maximum mean

percent mortality of 80% was shown by Rosmarinus officinalis extract. Rosmarinus officinalis had significant difference with Thymus Vulgaris and Melissa officinalis, whereas it had non-significant difference with Mentha piperita. The extract of Mentha piperita showed the mean percent mortality of 71.67% which was significantly different from Melissa officinalis, Thymus Vulgaris, and showed non-significant difference with Rosmarinus officinalis. The average mortality was found in Thymus Vulgaris, which was 50% and significantly different from Rosmarinus officinalis and Mentha piperita, but had nonsignificant difference with Melissa officinalis. Minimum mean percent mortality of 50.00% was noticed in Melissa officinalis extract which showed non-significant difference with Thymus vulgaris and significant difference with Rosmarinus officinalis and Mentha piperita (Fig. 2; Table 2).

The mean percent mortality of *Tribolium castaneum*, adults against different treatments revealed that all extracts showed a significant effect on the mortality of *Tribolium castaneum*. The highest mean mortality was shown by *Rosmarinus officinalis* which was 58.67% and had significant difference with *Melissa officinalis* while, non-significant difference with *Mentha piperita* and

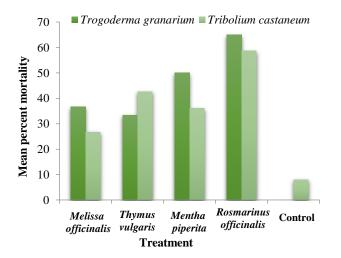


Fig. 1. Effect of treatments on morality rate of *Trogoderma-granarium* and *Triboliumcastaneum* larvae.

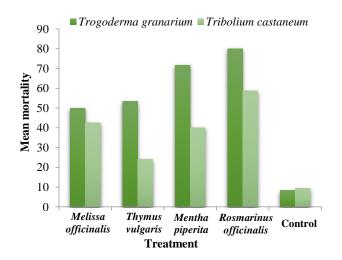


Fig. 2. Effect of treatments on morality rate of *Trogoderma-granarium* and *Tribolium castaneum* adult.

Thyme vulgaris. Melissa officinalis extract exhibited 42.67% mortality and had non-significant differences with *Mentha piperita* and *Thymus vulgaris*. The average mortality was found as 40% in *Mentha piperita* which showed non-significant differences with all other plant extracts. The minimum mortality of 24% was observed in *Thymus vulgaris* which also had non-significant differences with other plants. In control treatment the mean percent mortality was 9.33%.

Percent-mortality-*Trogoderma granarium***-and-***Triboliumcastaneum***-on-different-hours:** The mean percent mortality of *Trogoderma granarium* larvae observed on different hours showed that the exposure time had significant effect on the mortality of *Trogoderma granarium* adult. Highest mortality was found after the exposure time of 96 hours with the mean mortality of 78.67% in larvae and 75.54% in adults. The exposure time of 72 hours has second mean mortality of 56.78% in adult and 53.33% in larvae. The average mean mortality of 49.56% in adult and 46.67% in larvae was noticed in 46 hours. Minimum mean mortality of 32.00% is noticed after 24 hours. The result revealed that mortality was increased with increasing time (Fig. 3; Table 3).

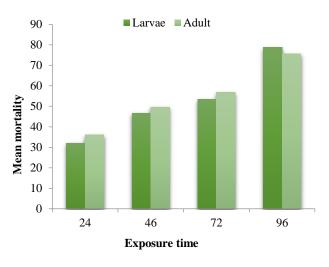


Fig. 3. Effect of botanical extracts on mortality rate of *Trogoderma granarium* (larvae and adult) at different hours.

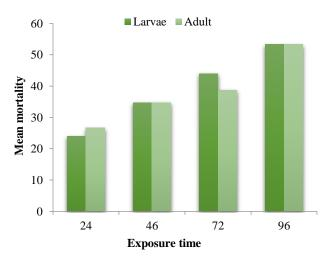


Fig. 4. Effect of botanical extracts on mortality rate of *Tribolium castaneum* (larvae and adult) at different hours.

Treatment	Mean mortality of <i>Trogoderma granarium</i> larvae	Mean mortality of <i>Tribolium castaneum</i> larvae
Lemon blam (<i>Melissa officinalis</i>)	36.67 B	26.67 BC
Thyme (<i>Thymus vulgaris</i>)	33.33 B	42.67 AB
Peppermint (Mentha piperita)	50.00 AB	36.00 B
Rosemary (Rosmarinus officinalis)	65.00 A	58.67 A
Control	0.00 C	8.00 C

Table1. Mean percent mortality of Trogoderma granarium and Tribolium castaneum larvae against treatments.

Trogoderma-granarium-LSD-for-treatment-(T)=-19.55

Tribolium castaneum LSD for treatment (T) = 20.96

Table 2. Mean percent mortality of Trogoderma granarium and Tribolium castaneum adult against different treatments.

Treatment	Mean mortality of <i>Trogoderma granarium</i> adult	Mean mortality of <i>Tribolium castaneum</i> adult
Lemon blam (Melissa officinalis)	50.00 B	42.67 BC
Thyme (Thymus Vulgaris)	53.33 B	24.00 AB
Peppermint (Mentha piperita)	71.67 A	40.00 AB
Rosemary (Rosmarinus officinalis)	80.00 A	58.67 A
Control	8.33 C	9.33 C

Tribolium castaneum LSD for treatment (T) = 19.13

Table 3 Mortality of *Trogodorma granarium* against different treatments at different hours

Exposure time	Mean mortality of larvae	Mean mortality of adult
24 hours	32.00 C	36.00 C
46 hours	46.67 B	49.56 B
72 hours	53.33 B	56.78 B
96 hours	78.67 A	75.54 A

LSD-value-of-larvae-for-hours-(H)-=-11.01

LSD value of adults for hours (H)-= 9.81

Table 4. Mortality of <i>Tribolium castaneum</i> against differ	rent treatments at different hour.	of <i>Tribolium castaneum</i> against different treatments at different hour.
---	------------------------------------	---

Exposure time	Mean mortality of larvae	Mean mortality of adults
24 hours	24.00	26.67
46 hours	34.67	34.67
72 hours	44.00	38.67
96 hours	53.33	53.33

LSD-value-of-larvae-for-hours-(H)-=-20.78

LSD value of adult for hours (H) = 18.95

The maximum mean percent mortality of *Tribolium castaneum* larvae was found after the exposure time of 96 hours with the mean mortality of 53.33% in both larvae and adults. After exposure of 72 hours the mortality was 44.00% in larvae and 38.67% in adult. Average mean mortality was 34.67% in both larvae and adults was noticed after 46 hours. Minimum mean mortality of 24.00% in larvae and 26.67% in adults was observed after the exposure of 24 hours (Fig. 4; Table 4).

Discussion

The extracts of four plants Peppermint (*Mentha piperita*), Thyme (*Thymus vulgaris*), Rosemary (*Rosmarinus officinalis*) and Lemon blam (*Melissa officinalis*) were used against *Trogoderma granaium* and *Tribolium castaneum* in the present study. There were several researches done on this literature where plant extracts were used against *Trogoderma granarium* and *Tribolium castaneum*. The result of some earlier research work may be analogous with the present

discovery. In the present study among all plant extracts Rosmarinus officinalis are most efficient extract against the larvae and adults of both pests. Laznik et al., (2012) also reported that the essential oil of Rosmarinus officinalis was proved to be the most efficient fumigant, against another pest Sitophilus granarius (granary weevil) adults, caused more than 60% mortality of this stored pest, which indicates that Rosmarinus officinalis is an effective agent against coleopterans. However, Mentha piperita gave satisfactory efficacy of about 97% but only at high temperature. Jabr (2006) investigated the effect of seven plant essential oils Oryzaephilus surinamensis and against Tribolium castaneum, and reported that R. afficinalis was the least toxic to both insect species that caused 17.1% mortality in Tribolium castaneum, its mean that Rosmarinus officinalis is not efficient against Tribolium castaneum. Omer et al., (2012) evaluated the effect of four plants extracts Ouercus infectoria, Solanum nigrum, Xanthium strumarium and Datura stramonium against the mortality of Trogoderma granarium. Another study reported that Rosmarinus officinalis had significant effect on the mortality rate against another member of coleopteran Tribolium castaneum, however, thyme reported lowest mortality rate against Tribolium castaneum (Clemente et al., 2003). Rozman et al., (2007) reported that no oil compounds of Rosmarinus officinalis achieved more than 20% mortality after exposure of 24 hours, even with the highest dose against Tribolium castaneum. However, Mentha piperita showed second highest mean mortality against larvae and adult of Trogoderma granarium. Shaaya et al., (2009) conducted a study in which different plant extracts were used out of which thyme caused 60% mortality rate on Trogoderma granarium larvae.

Conclusion

It is recommended that botanical extracts is highly efficient for controlling stored grain pests. In this present study these extracts proved to be a valuable method for controlling Trogoderma granarium and Tribolium castaneum. This biological method for controlling stored grain pest is an efficient technique as compare to chemical method because of their high toxicity that affects the quality of crop are very costly and are not affordable. In this study by using these plants extracts which included peppermint (Mentha piperita), Thyme (Thymus Vulgaris), Rosemary (Rosmarinus officinalis) and Lemon blam (Melissa officinalis) mortality rate of khapra beetle and red flour beetle was determined. It is recommended that other plant extract should be used for controlling other stored grain pests. It is concluded that the application of these medicinal plants may be promising in protecting the stored products against insect pests without hazardous effects.

References

- Belmain, S.R., G.E. Neal, D.E. Ray and P. Golop. 2001. Insecticidal and vertebrate toxicity associated with ethno botanicals used as postharvest protectants in Ghana. *Food. Chem. T.*, 39: 287-291.
- Clemente, S., G. Mareggiani, A. broussalis, V. Martino and G. Ferraro. 2003. Insecticidal effects of Lamiaceae species

against stored products insects. Bol. San. Veg. Plagas., 29: 421-426.

- Dwivedi, S.C. and N.B. Shekhawat. 2004. Repellent Effect of Some Indigenous Plant Extracts against *Trogoderma* granarium (Everts). Asian. J. Exp. Sci., 18(1-2): 47-5.
- Haq, T., N.F. Usmani and T. Abbas. 2005. Screening of plant leaves as grain protectant against *Tribolium castaneum* during storage. *Pak. J. Bot.*, 37(1): 149-153.
- Hasan, M.U., M. Sagheer, AmanUllah, W. Wakil and A. Javed. 2006. Response of *Trogoderma granarium* (Evert) to different doses of HaloxlonRecurvum extract and deltamethrin. *Pak. Entomol.*, 28(2): 25-30.
- Irshad, M., A. Khan and U.K. Baloch. 1988. Losses in wheat in public sector storage in Rawalpindi region. *Pak. J. Agric. Res.*, 9(2): 136-140.
- Isman,-M.B.-2006.-Botanical-insecticides-deterrents-and repellents in modern agriculture and an increasingly regulated world. Ann. Rev. Ent., 51: 45-66.
- Jabar, A.M. 2006. Toxicity and repellency of seven plant essential oils to *Oryzaephilus surinamensis* (Coleoptera: Silvanidae) *and Tribolium castaneum* (Coleoptera: Tenebrioidae). *S. Bas. Appl. Sci.*, 7(1): 49-60.
- Kim, S.I., J.Y. Roh, D.H. Kim, H.S. Lee and Y.J. Ahn. 2003. Insecticidal activities of aromatic plant extracts and essential oils against *Sitophilus oryzae* and *Callosobruchus chinensis. J. Stored Prod. Res.*, 39: 293-303.
- Laznik, Z., M. Vidrih and S. Trdan. 2012. Efficacy of four essential oils against *Sitophilus granarius* (L.) adults after short-term exposure. *Afr. J. Agric. Res.*, 7(21): 3175-3181.
- Omar, K., N.M. Faraj, S.A.A. Malik and I.M. Al-Farhani. 2012. Effect of some medicinal plants extracts and cypermthrin against Khapra Beetle (*Trogoderma granarium* Everts). *Environ. J. Food Agric.*, 24(2): 120-127.
- Panezai, G.M., R. Jabeen, M. Khetran, A. Ijaz, M. Rafeeq, F.A. Abbas, M.A. Awan, T. Hameed and M.M. Tariq. 2015. Insecticidal Action of Three Plants Extracts against Cowpea Weevil, *Callosobruchus maculatus* (F) and Bean Weevil, *Acanthoscelides obtectus* Say. *Pak. J. Zool.*, 47: 899-902.
- Ramzan, M. and B.S. Chahal. 1986. Effect of inter-specific competition on the population build-up of some storage insects. *Ind. J. Eco.*, 13(2): 313-317.
- Rozman, V., I. Kalinovic and Z. Korunic. 2007. Toxicity of naturally occurring compounds of Lamiaceae and Lauraceae. J. Stored Prod. Res., 43: 349-355.
- Shaaya, E. and M. Kostyukovsky. 2009. The Potential of Biofumigants as Alternatives to Methyl Bromide for the Control of Pest Infestation in Grain and Dry Food Products. *Recent Adv. in plant Biotechnol.*, 391-398.
- Steels, R.G. and J.H. Torrie. 1960. Principles and Procedures of Statistics. McGraw Hill, New York. pp. 81.
- Tripathi, A.K., V. Prajapati, K.K. Agarwal and S. Kumar. 2001. Toxicity, feeding deterrence, and effect of activity of 1-8,-Cineole from Artemisia annual on progeny production of Tribolium castaneum (Coleoptera: Tenebrionidae). J. Econ. Ent., 94: 979-983.
- Upadhyay, R.K. and S. Ahmed. 2011. Management strategies for control of stored grain insect pests in farmer stores and public ware houses. *W. J. Agr. Sci.*, 7(5): 527-549.
- Weston, P.A. and P.L. Rattlingourd. 2000. Progeny production by *Tribolium castaneum* (Coleoptera: Tenebrionidae) and *Oryzaephilus surinamensis* (Coleoptera: Silvanidae) on maize previously infested by *Sitotroga cerealla* (Lepidoptera: Gelechiidae). J. Econ. Ent., 93: 533-536.

(Received for publication 11 January 2018)